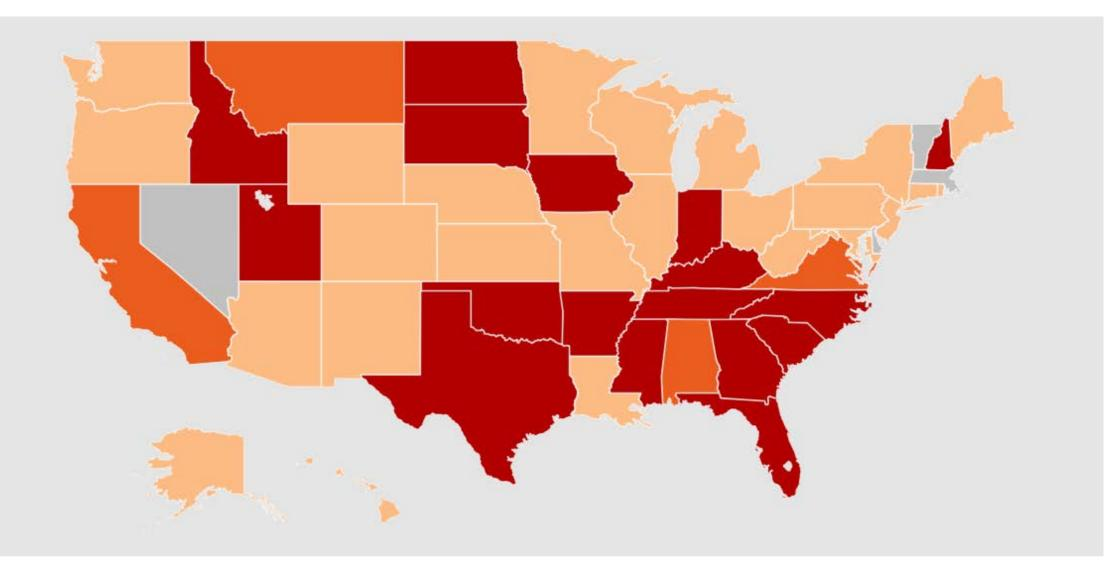
Learning Day Winter 2024 Dr. Michael Gavin

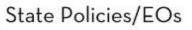
WELCOME

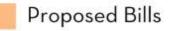




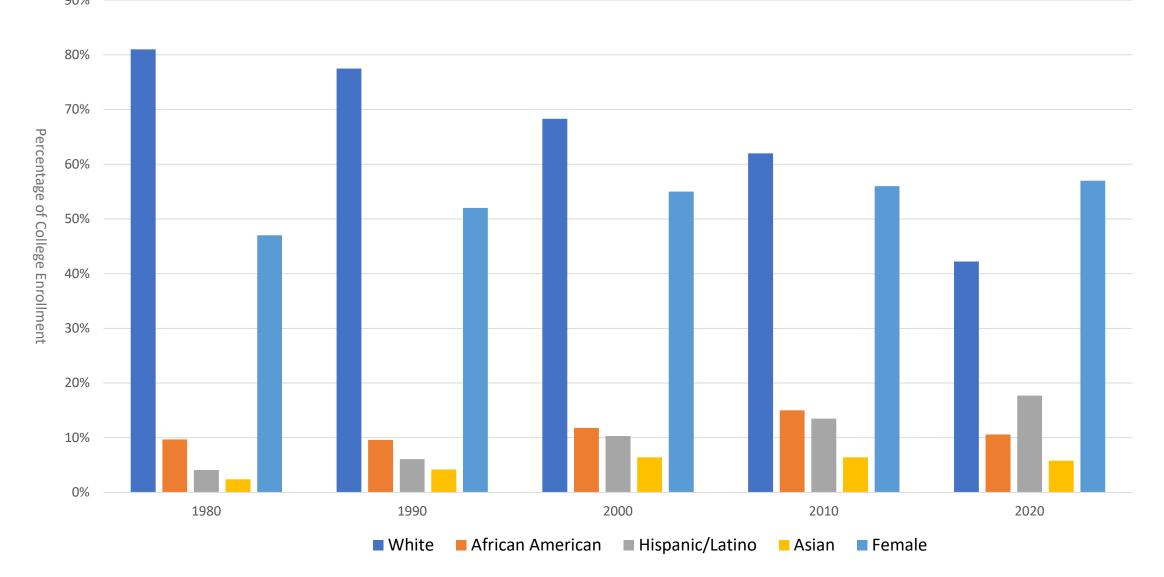
MAP OF EDUCATIONAL GAG ORDERS



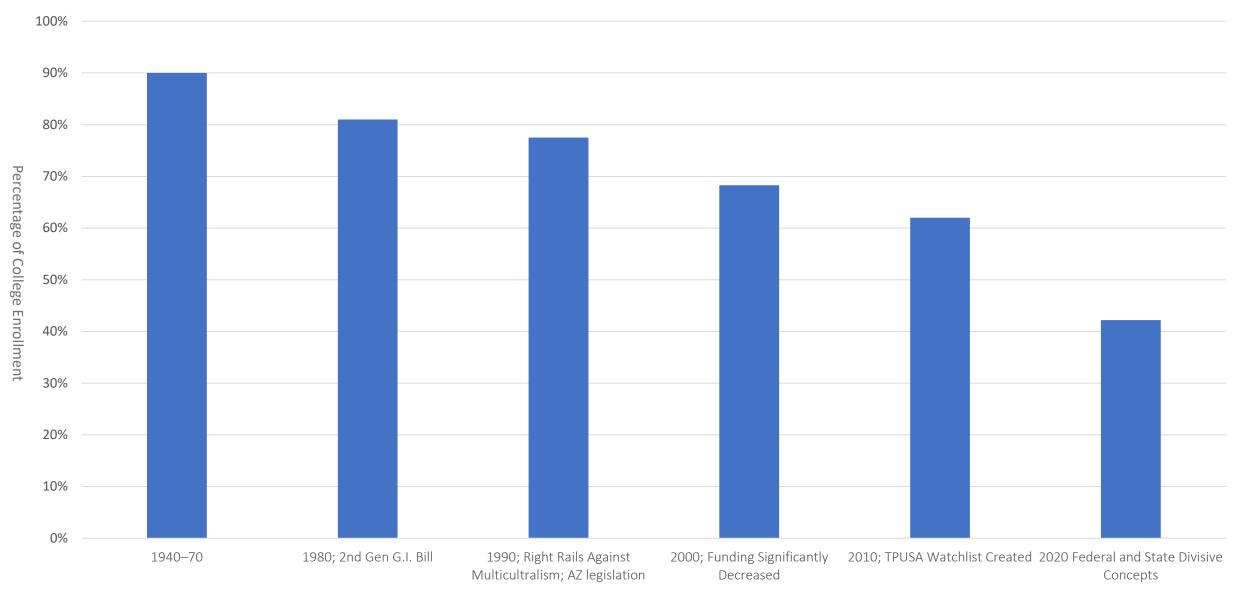




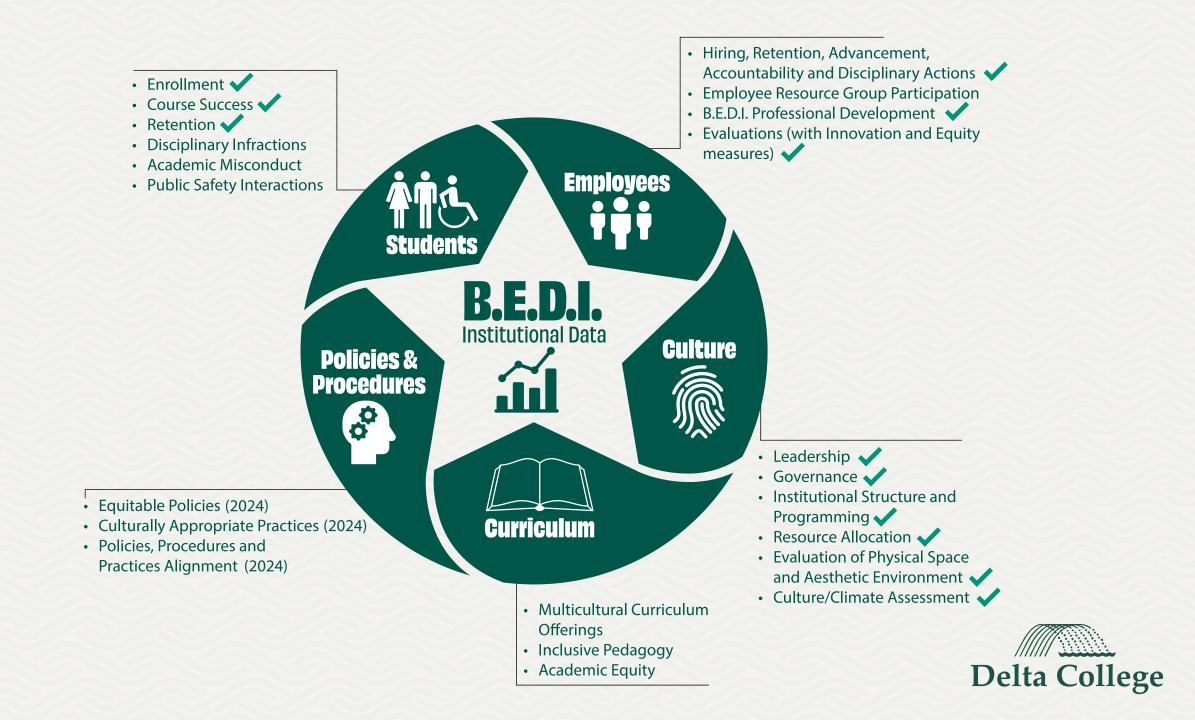
Non-White Enrollment has Grown 185% Since 1976; Women have Become Majority of Enrollees in that Time

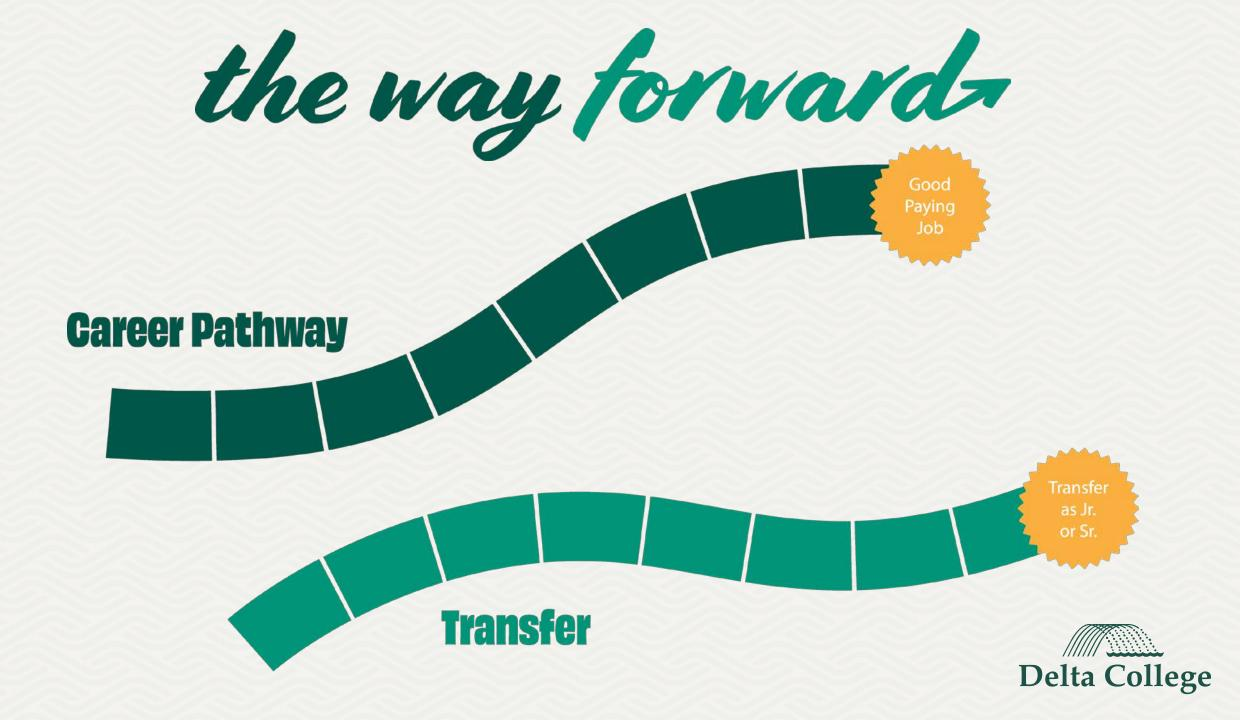


Legislation and Rhetoric Run Inverse to Diversity in Higher Ed



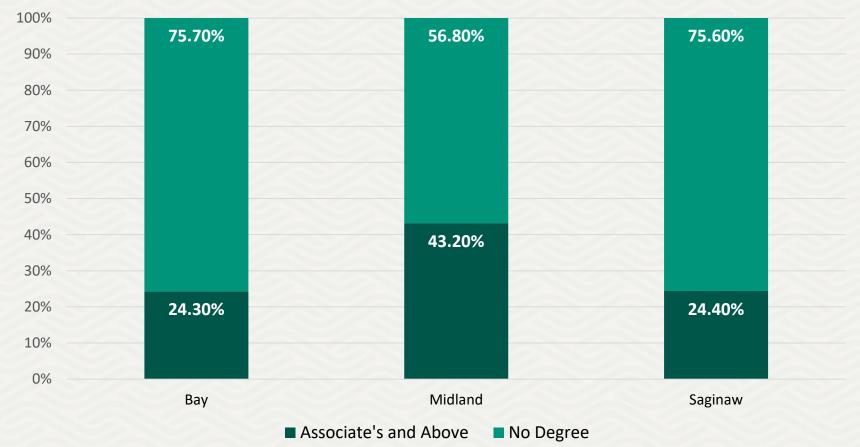






Degree Attainment in Delta's District Based on census data

Ę



State of Michigan's goal is 60% by 2030





to support retention, removing barriers, strengthening the sense of belonging and expanding workforce strategies. The hardest part of college should be the classroom.



Building Community Partnerships

to address hurdles students face



Housing United Way 211



Food New Food Pantry Approach



Transportation STARS



Mental Health Uwill



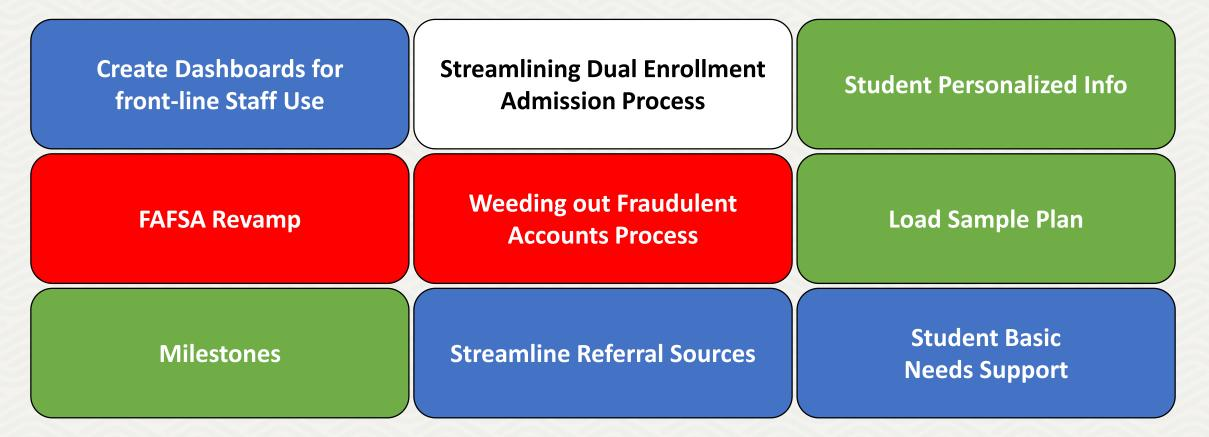
Healthcare Mobile Medical Unit, Ten16 Recovery Network



Child Care Summer, the Rock



Linking OIT and SES Priorities to Strategic Plan



Blue = Basic needs and information distribution Red = Compliance and need Green = Student journey and academic milestones White = Time savings



Projects We Are Doing



Academic BEDI Projects





Mentor Collective



Faculty Staffing



SES Staffing



Enrollment Report

by contact hours







Enrollment Equity Data

Enrollment Gaps	2016	2019	2022
Black/African American	-2.1%	-2.2%	0.4%
Hispanic	0.4%	0.9%	1.2%
Other	2.7%	4.6%	4.6%



Completion Equity Data

Opportunity Gaps	2016–17	2019–20	2022–23
Black/African American	-10.4%	-11.3%	-2.2%
Hispanic	-3.3%	-5.7%	-2.4%
Other	-1.2%	-2.8%	-3.1%
White	1.3%	1.4%	0.8%



Student Success Course Success Rates

Where do we need focus?



Recent Course Success Rates

Performance Gaps

- Below college rate
 - Black students, -15.0% Gap
 - Multi-Racial students, -7.0% Gap
 - Hispanic students, -5.7% Gap
 - Pell students, -3.3% Gap

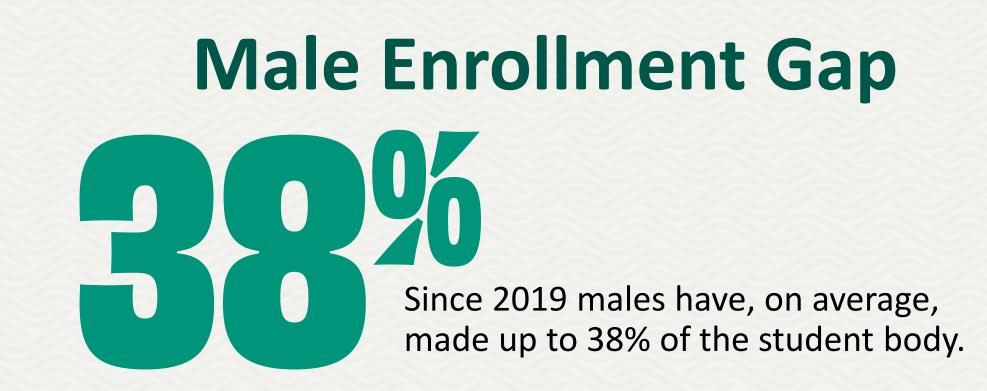




Fall to Winter Retention

- 76.6% from Fall 2023 returned in Winter 2024
- Up 0.6% from Fall 2022 to Winter 2023
- The biggest performance gaps for Fall to Winter Retention happen in racial/ethnic categories
 - Black students 69.2% (-7.4% gap)
 - Hispanic students 74.2% (-2.4% gap)
 - Other, non-white students 74.7% (-1.9% gap)





- In Bay, Midland, and Saginaw Counties combined*
 - 49.7% of total population is male
 - 50.2% of population between the ages of 15 and 24 is male



*U.S. Census Bureau Estimates for 2022



National Recognition

for local successes

- Eduardo J. Padrón Award For Institutional Transformation
 - Commitment to Community & Civic Engagement
- Achieving the Dream
 - Leader College
- White House & Campus Compact





Key role of Delta



Workforce



Transfer






Delta is Vital to Community Success






Career Credentials



CompTIA Certificates

CompTIA certificates are perfect for those interested in upskilling their IT knowledge.



Google Certificates These programs are 100% online, self-paced with guided instruction.



Fast Start[™] Training Programs A great way to gain valuable skills that local employers are looking for.





Transfer



A Path for Everyone





Student Panel

Jeff Blankenship Ethan Ellsworth Nathalia Olivarez Anna Pawlicki

